

# GROUND LEASE OR BUILD TO SUIT HIGH TRAFFIC CORNER LOT

3177 Memorial Blvd - Murfreesboro, TN



# **Property Features:**

- See Broker for Ground Lease Pricing
- 1.25 Acres
- Located on highest income corridor in Murfreesboro
- 29,609 Rooftops within a 5-mile radius
- Traffic count: Approx. 35,068

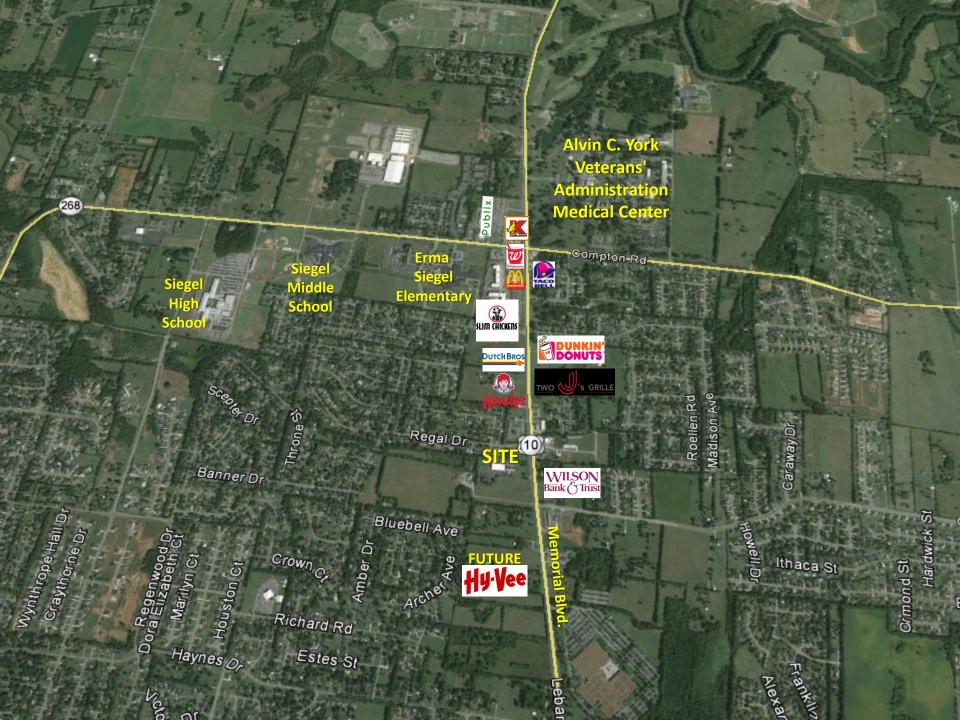
John Harney
AFFILATE BROKER

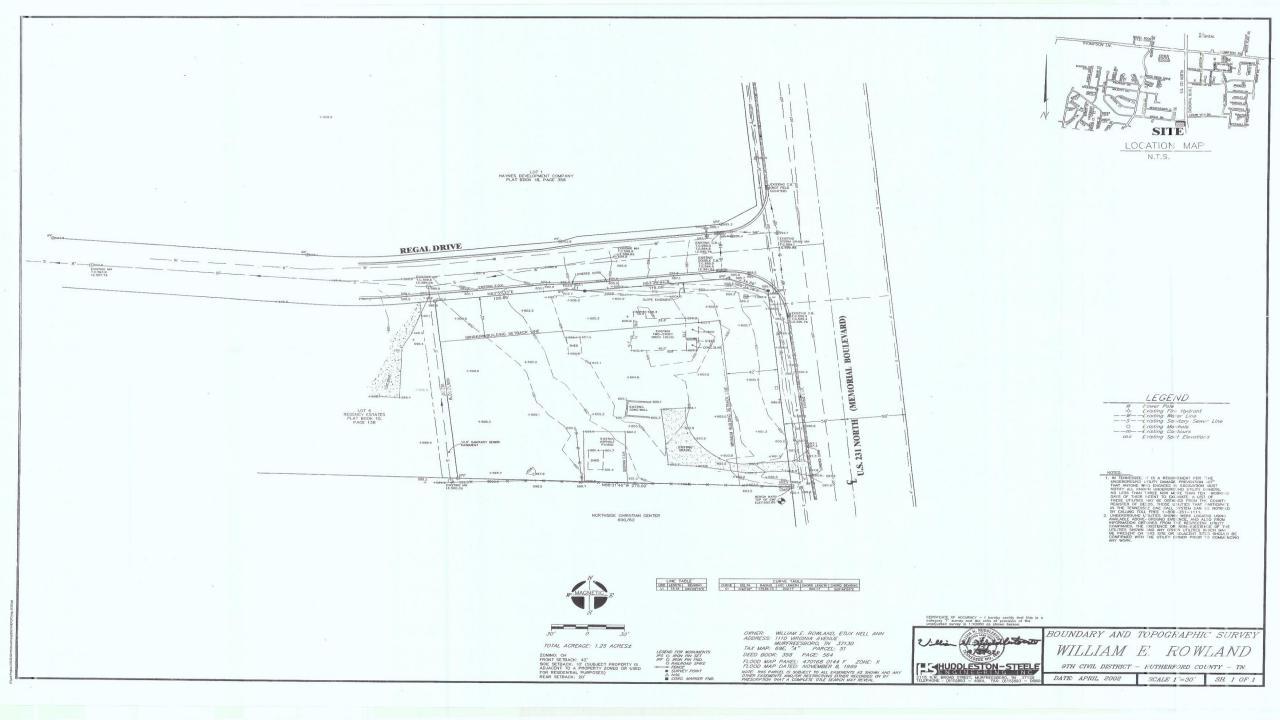
615.542.0715 john@parktrust.com TNLIC# 221569



1225 Garrison Drive., Suite 202 Murfreesboro, TN 37129 615.234.5020 www.parktrust.com







### **Demographic Summary Report**

## Land

### 3177 Memorial Blvd, Murfreesboro, TN 37129

Building Type: Land Total Available: 0 SF
Class: - % Leased: 0%
RBA: - Rent/SF/Yr: -

Typical Floor: -



Radius	1 Mile		3 Mile		5 Mile	
Population						
2026 Projection	7,563		55,052		105,805	
2021 Estimate	6,879		50,055		96,045	
2010 Census	5,679		41,171		77,455	
Growth 2021 - 2026	9.94%		9.98%		10.16%	
Growth 2010 - 2021	21.13%		21.58%		24.00%	
2021 Population by Hispanic Origin	221		3,101		7,184	
2021 Population	6,879		50,055		96,045	
White	5,841	84.91%	38,966	77.85%	71,901	74.86%
Black	631	9.17%	8,088	16.16%	18,188	18.94%
Am. Indian & Alaskan	18	0.26%	197	0.39%	418	0.44%
Asian	292	4.24%	1,465	2.93%	2,800	2.92%
Hawaiian & Pacific Island	7	0.10%	47	0.09%	114	0.12%
Other	90	1.31%	1,293	2.58%	2,624	2.73%
U.S. Armed Forces	1		9		75	
Households						
2026 Projection	2,695		21,560		40,375	
2021 Estimate	2,455		19,622		36,652	
2010 Census	2,046		16,223		29,609	
Growth 2021 - 2026	9.78%		9.88%		10.16%	
Growth 2010 - 2021	19.99%		20.95%		23.79%	
Owner Occupied	•	86.52%	·	60.07%	·	54.99%
Renter Occupied	331	13.48%	7,835	39.93%	16,498	45.01%
0004 Haveach alde by IIII become	0.450		40.000		20.050	
2021 Households by HH Income	2,456	4 900/	19,622	15 270/	36,652	19 000/
Income: <\$25,000	118			15.27%	·	18.99%
Income: \$25,000 - \$50,000		14.94%	·	20.85%	·	23.41%
Income: \$50,000 - \$75,000		11.89%	•	18.09%	•	18.84%
Income: \$75,000 - \$100,000		11.20%		9.42%	•	10.71%
Income: \$100,000 - \$125,000		11.28%	,	10.19%	3,068	8.37%
Income: \$125,000 - \$150,000		13.36%	1,694		2,308	6.30%
Income: \$150,000 - \$200,000		18.04%	•	10.64%	3,063	8.36%
Income: \$200,000+		14.50%	1,355	6.91%	1,837	5.01%
2021 Avg Household Income	\$131,228		\$92,884		\$80,999	
2021 Med Household Income	\$115,884		\$69,253		\$59,949	





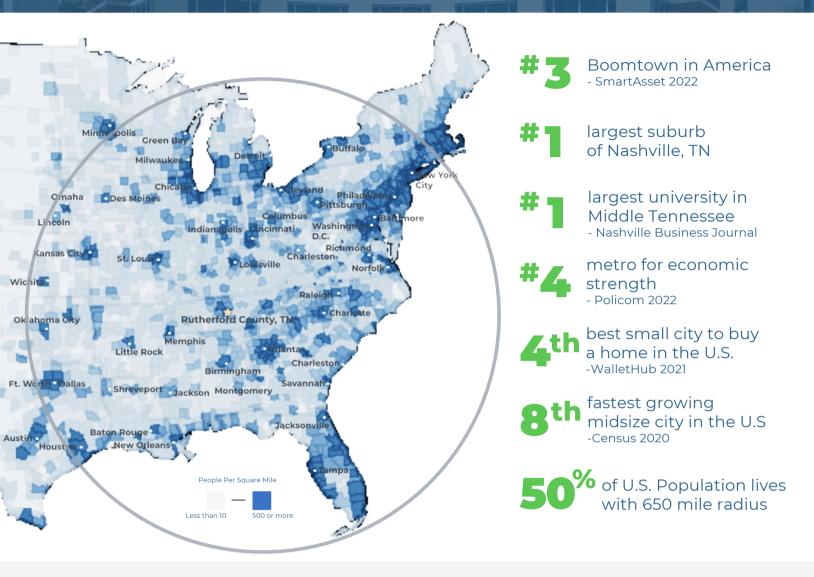
rutherford **ilili WOTKS** IIIII

Rutherford County, TN

CHAMBER OF COMMERCE & VISITOR

# RUTHERFORD COUNTY, TN

RUTHERFORD COUNTY OF THE PROPERTY OF VISITORS CENTER



### RUTHERFORD COUNTY INSIGHTS













hospital expansions since 2018 serving infants to seniors



### LARGEST PRIVATE EMPLOYERS & EMPLOYEE COUNT

Nissan	8,000	General Mills	1,000
Amazon	2,700	Bridgestone	987
Ascension Saint Thomas	1,741	TriStar StoneCrest	950
Ingram	1,700	Cardinal Health	816
Taylor Farms	1,700	Vijon	730
Asurion	1,250	Mahle	705

### 2023 RUTHERFORD COUNTY QUICK FACTS

<b>Population</b> 357,835	Median Home Price \$402,875	<b>3 Colleges</b> 25,000 students
Median Age	<b>Median HH Income</b> \$71,549	College Degrees 42% hold Associate or above

LABOR FORCE DATA	County	Tennessee	United States
Labor Force	199,377	3,359,776	166,818,000
<b>Unemployment Rate</b>	2.8%	3.3%	3.7%
<b>Labor Force Participation Rate</b>	69.1%	59.2.%	62.4%

<sup>\*</sup>Sources: Rutherford County Data, Redfin, TN Department of Labor, EMSI Data as of June 2023

### RECENT ANNOUNCEMENTS



Oshkosh Corporation subsidiary McNeilus creates 230 jobs to manufacture commercial vehicles within Murfreesboro in 845K sf building.



North American HQ & Manufacturing Facility UK-based air ventilation company establishes U.S. presence by investing \$3.6 million in new Murfreesboro testing facility.



Divisional HQ, R&D &
Manufacturing Operation
Hunter Fan Company relocates
100,000 sf commercial and
industrial division to Smyrna,
including testing facility and
corporate offices.



